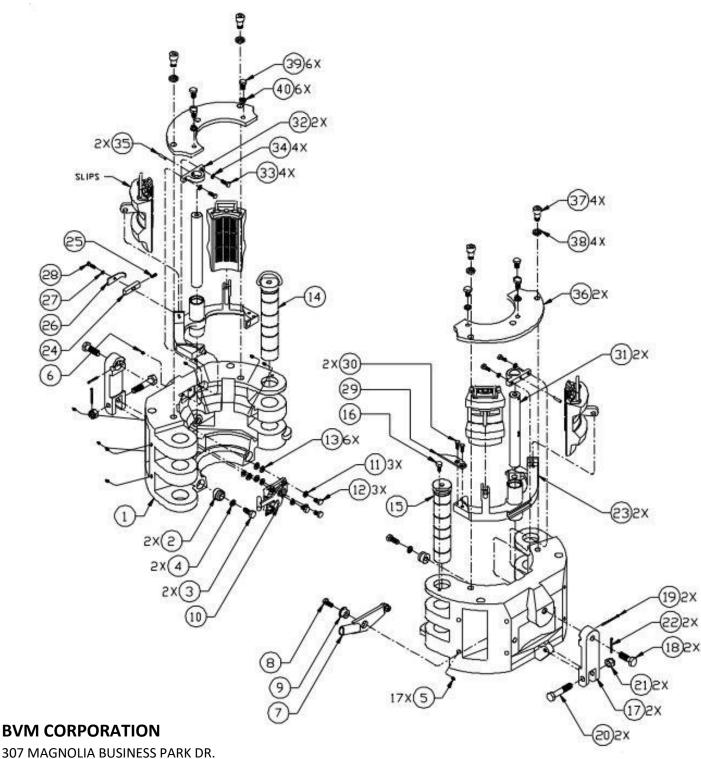
BVM 250 TON 7-5/8" MANUAL SPIDER-ELEVATOR

The BVM 250 Ton 7-5/8" Spider-Elevator is a manually operated power tool capable of handling casing sizes from 2-3/8" through 7-5/8" OD. When used in a set of one elevator and one spider, they allow the string to be rapidly tripped in or out of the well with minimal interaction by the operator. The Spider-Elevator is made from alloy steel, heat treated, magnetic particle inspected, and is manufactured and load tested per API 7K & 8C.



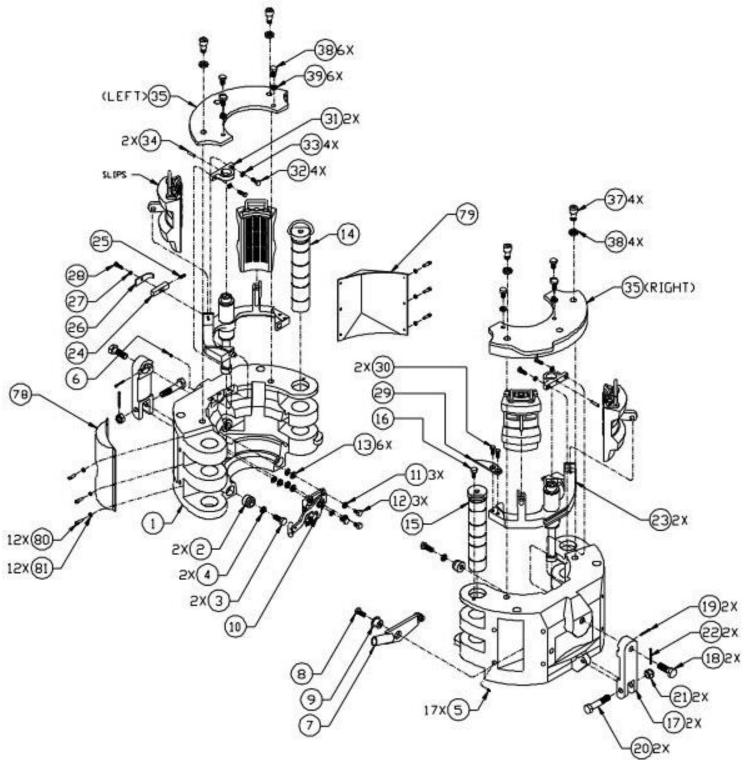
MAGNOLIA, TX 77354; PHONE: 346-296-5501 www.bvmcorp.com; sales@bvmcorp.com

| | BVM Corp | | QTY/ |
|-------|------------|---|------|
| ITEM# | PART# | 1.2.3. DESCRIPTION | ÛNIT |
| | 79200 | ELEVATOR/SPIDER ASSY, 200/250 Ton Basic | Ref. |
| 1 | 79109-1 | BODY | 1 |
| 2 | 79882 | BUTTON, Register | 2 |
| 3 | 1212C-16-8 | SCREW, Socket Head. | 2 |
| 5 | 940308-1 | FITTING, Grease | 17 |
| 6 | 79001-12-C | PLUG, Pipe. | 1 |
| 7 | 79090 | LEVER ASSY, Beam Lifting | |
| | | (see Fig. 7-5 for breakdown) | 1 |
| 8 | 1410C-14-5 | SCREW. Cap Hex Head | 1 |
| 9 | 79585 | PIVOT, Lever | 1 |
| 10 | 79680 | LATCH ASSY (see Fig. 7-6 for breakdown) | 1 |
| 11 | 20100-00-0 | LOCKWASHER | 3 |
| 12 | 1410C-10-5 | SCREW, Cap Hex Head | 3 |
| 13 | 28100-00-0 | WASHER, Flat. | 6 |
| 14 | 79121 | PIN ASSY, Removable Hinge. | 1 |
| 15 | 79124 | PIN ASSY, Stationary Hinge | 1 |
| 16 | 79610 | SCREW, Shoulder Hex Head | 1 |
| 17 | 79803 | CATCH LINK. | 2 |
| 18 | 79805 | SCREW, Upper Link Block | 2 |
| 19 | 30040-24-0 | PIN, Cotter. | 2 |
| 20 | 79261 | SCREW, Lower Link Block | 2 |
| 21 | 6816C-00-5 | NUT, Castle. | 2 |
| 22 | 30040-16-0 | PIN, Cotter. | 2 |
| 23 | 79116 | BEAM ASSY, Leveling (see Fig. 7-7 for breakdown) | 2 |
| 24 | 79614 | LATCH, Dog. | 1 |
| 25 | 79616 | SPRING, Compression (for replacement order 79141) | 1 |
| 26 | 79615 | RETAINER, Dog (for replacement order 79141) | 1 |
| 27 | 20060-00-0 | LOCKWASHER | 1 |
| 28 | 1406C-12-5 | SCREW, Cap Hex Head. | 1 |
| 29 | 79609 | TANG, Leveling Beam Support | - |
| | ,,,,,, | (for replacement order 79518) | 1 |
| 30 | 2208C-10-5 | SCREW, Flat Head. | 2 |
| 31 | 79125 | POST, Leveling Beam Guide | 2 |
| 32 | 79126 | BLOCK, Pillow (for replacement order 79520) | 2 |
| 33 | 1208C-12-8 | SCREW, Socket Head. | 4 |
| 34 | 20080-00-0 | LOCKWASHER | 4 |
| 35 | 79606-3 | PIN, Pillow Block. | 2 |
| 36 | 79521 | PLATE, Top. | 2 |
| 37 | 1416C-18-5 | SCREW, Cap Hex Head. | 4 |
| 38 | 20160-00-0 | LOCKWASHER. | 4 |
| 39 | 1412F-10-5 | SCREW, Cap Hex Head. | - |
| 40 | 20120-00-0 | LOCKWASHER | |
| 10 | 20120-00-0 | LOCK III WILLIAM | U |

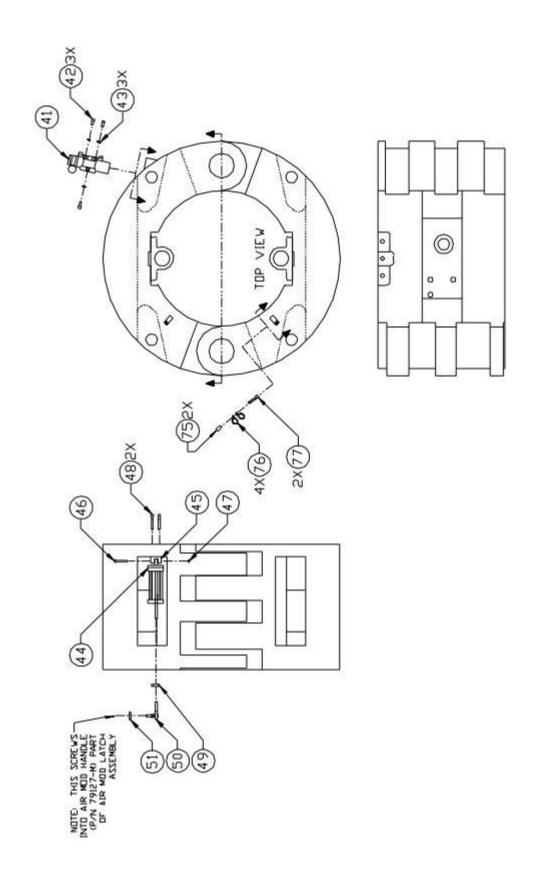
5/24/23 Page 2 of 7

BVM 250 TON 7-5/8" PNEUMATIC SPIDER-ELEVATOR

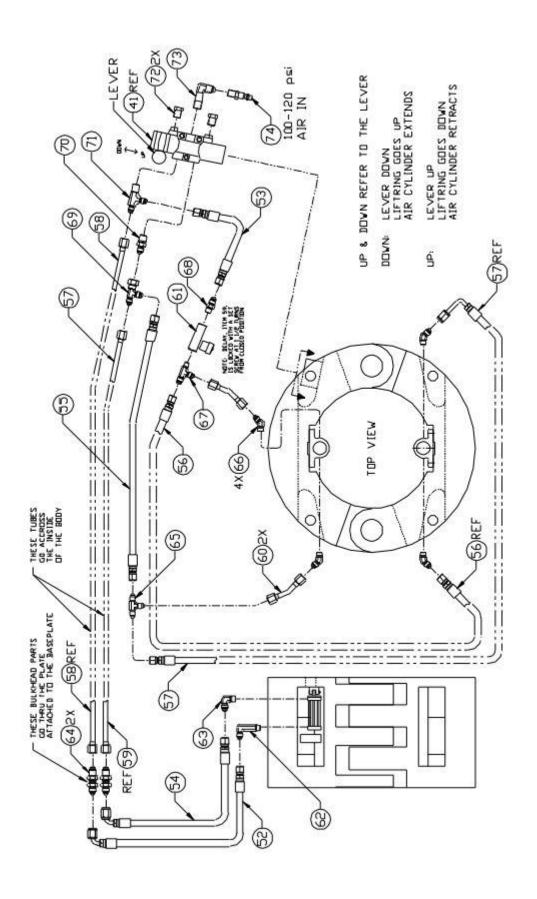
The BVM 250 Ton 7-5/8" Spider-Elevator is a pneumatically operated power tool capable of handling casing sizes from 2-3/8" through 7-5/8" OD. When used in a set of one elevator and one spider, they allow the string to be rapidly tripped in or out of the well with minimal interaction by the operator. The Spider-Elevator is made from alloy steel, heat treated, magnetic particle inspected, and is manufactured and load tested per API 7K & 8C.



5/24/23 Page 3 of 7



5/24/23 Page 4 of 7



5/24/23 Page 5 of 7

| | BVM Corp | | QTY/ |
|----------|---|---|------|
| ITEM# | PART # | 1.2.3. DESCRIPTION | UNIT |
| | 79200P | ELEVATOR/SPIDER ASSY, 200/250 Ton Air Operating. | Ref. |
| 1 | 79109M | BODY | 1 |
| 2 | 79882 | BUTTON, Register | 2 |
| 3 | 1212C-16-8 | SCREW, Socket Head | 2 |
| 5 | 940308-1 | FITTING, Grease | 17 |
| 6 | 79001-12-C | PLUG, Pipe. | 1 |
| 7 | 79090 | LEVER ASSY, Beam Lifting | |
| | | (see Fig. 7-5 for breakdown) | 1 |
| 8 | 1410C-14-5 | SCREW. Cap Hex Head | 1 |
| 9 | 79585 | PIVOT, Lever | 1 |
| 10 | 79680M | LATCH ASSY, Air Operating (see Fig. 8-5 for | |
| | | breakdown) | 1 |
| 11 | 20100-00-0 | LOCKWASHER | 3 |
| 12 | 1410C-14-5 | SCREW, Cap Hex Head | 3 |
| 13 | 22100-00-0 | WAHSER, Flat. | 6 |
| 14 | 79120 | PIN ASSY, Removable Hinge. | 1 |
| 15 | 79120 | PIN ASSY, Stationary Hinge. | 1 |
| 16 | 79610 | SCREW, Shoulder Hex Head. | 1 |
| 17 | 79803 | CATCH LINK | 2 |
| 18 | 79805 | SCREW, Upper Link Block | 2 |
| 19 | 30030-32-0 | PIN, Cotter | 2 |
| 20 | 79261 | SCREW, Lower Link Block | 2 |
| 21 | 6816C-00-5 | NUT, Castle. | 2 |
| 22 | 30030-24-0 | PIN, Cotter. | 2 |
| 23 | 79116M | BEAM ASSY, Air Operating Leveling (see Fig. 8-6 | - |
| 20 | ,,,,,,,,,,,,,,,,,,,,,,,,,,,,,,,,,,,,,,, | for breakdown) | 2 |
| 24 | 79614M | LATCH, Dog Modified. | 1 |
| 25 | 79616 | SPRING, Compression (for replacement order 79141) | 1 |
| 26 | 79615 | RETAINER, Dog (for replacement order 79141) | 1 |
| 27 | 20060-00-0 | LOCKWASHER | i |
| 28 | 1406C-12-5 | SCREW, Cap Hex Head. | 1 |
| 29 | 79609 | TANG, Leveling Beam Support | 1 |
| 2) | 77007 | (for replacement order 79518) | 1 |
| 30 | 1008C-08-0 | SCREW, Flat Head | |
| 31 | 79126 | BLOCK, Pillow (for replacement order 79520) | 2 |
| 32 | 1208C-12-8 | SCREW, Socket Head | 4 |
| 33 | 20080-00-0 | LOCKWASHER. | 4 |
| 34 | 79606-3 | PIN, Pillow Block. | 2 |
| 35 | 10422 | RETAINER ASSEMBLY, Air Operated Top. | 1 |
| 36 | 10422 | NOT USED | 1 |
| 37 | 1416C-32-5 | SCREW, Cap Hex Head | 4 |
| 38 | 20160-00-0 | LOCKWASHER | 4 |
| 39 | 1412F-10-5 | SCREW, Cap Hex Head. | |
| 39 40 | 20120-00-0 | LOCKWASHER | |
| 40 | 20120-00-0 | LUCK WASHER | O |

5/24/23 Page 6 of 7

| 41 | 79930 | VALVE, Beam Air Actuator | 1 |
|----|--------------|-------------------------------|----|
| 42 | 1204F-12-5 | SCREW, Socket Head Cap | 3 |
| 43 | 20040-00-0 | LOCKWASHER | 3 |
| 44 | 79933 | CYLINDER, Latch | 1 |
| 45 | 10442 | BRACKET, Air Cylinder | 1 |
| 46 | 120JF-14-8 | SCREW | 1 |
| 47 | 620JF-00-0 | LOCKNUT | 1 |
| 48 | 1204C-24-8 | SCREW, Socket Head Cap | 2 |
| 49 | 6005F-00-0 | NUT, Hex | 1 |
| 50 | 79937 | LINKAGE ROD ENDS | 1 |
| 51 | 6205F-00-0 | LOCKNUT | 1 |
| 52 | 10435 | HOSE, Retract | 1 |
| 53 | 10436 | HOSE, Main Beam Lower. | 1 |
| 54 | 10437 | HOSE, Extend | 1 |
| 55 | 10438 | HOSE, Main Beam Lift | 1 |
| 56 | 10439 | HOSE, Farside Beam Lower | 1 |
| 57 | 10440 | HOSE, Farside Beam Lift | 1 |
| 58 | 10444 | TUBE, Air Cylinder Retract | 1 |
| 59 | 10445 | TUBE, Air Cylinder Extend | 1 |
| 60 | 10446 | TUBE, Lift Cylinder Extension | 1 |
| 61 | BPF200B | DELAY | 1 |
| 62 | B4-CCCTX-S | ELBOW, Extra Long Male | 1 |
| 63 | B4-CTX-S | ELBOW, Male | 1 |
| 64 | B4-WTX-S | UNION, Bulkhead | 2 |
| 65 | B4-JTX-S | TEE, Union | 1 |
| 66 | B4-VTX-S | ELBOW, 45 Deg Male | 4 |
| 67 | B4-RTX-S | TEE, Male Run | 1 |
| 68 | B4-FTX-S | CONNECTOR, Male | 1 |
| 69 | B4-R6X-S | TEE, Swivel Nut Run | 1 |
| 70 | B4-4-FTX-S | CONNECTOR, Male | 1 |
| 71 | B4-4-4-RTX-S | S TEE, Male Run | 1 |
| 72 | BBV2 | VENT, ¼" Breather | 2 |
| 73 | B1/4 CR-S | ELBOW, Male Pipe | 1 |
| 74 | BH3C | FPT 2/30 Series. | 1 |
| 75 | 10447 | RAISER, Clamp | 1 |
| 76 | 10448 | CLAMP | 4 |
| 77 | 1204C-10-8 | SCREW, Socket Head Cap | 2 |
| 78 | 10431 | METAL GUARD, Rounded | 1 |
| 79 | 10432 | METAL GUARD, Triangle | 1 |
| 80 | 1206C-06-8 | SCREW, Socket Head Cap | 12 |
| 81 | 20060-00-0 | LOCKWASHER | 12 |

5/24/23 Page 7 of 7